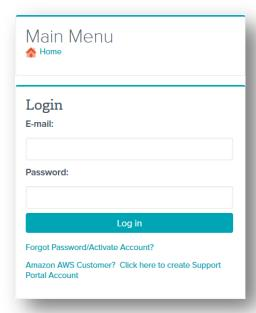


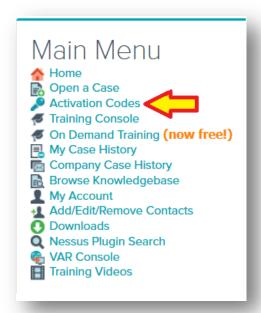
## How to Download a Permanent Key

\*\*\*Starting with PVS 4.2.1 a license key is not required if you enter "SecurityCenter" in the activation code field in PVS.\*\*\*

Access your Tenable Support Portal: https://support.tenable.com/



Select "Activation Codes" from the main menu:

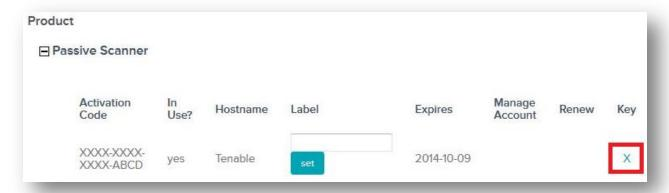


Click on the "+" to display the product information:



Click on the "x" under the Key column to download your product key:

\*\*\*Starting with PVS 4.2.1 a license key is not required if you enter "SecurityCenter" in the activation code field in PVS.\*\*\*



Read more about the Tenable Support Portal here:

http://www.tenable.com/whitepapers/Tenable Support Portal Features.pdf

## **About Tenable Network Security**

Tenable Network Security transforms security technology for the business needs of tomorrow through comprehensive solutions that provide continuous visibility and critical context, enabling decisive actions to protect your organization. Tenable eliminates blind spots, prioritizes threats, and reduces exposure and loss. With more than one million users and more than 20,000 enterprise customers worldwide, organizations trust Tenable for proven security innovation. Tenable's customers range from Fortune Global 500 companies, to the U.S. Department of Defense, to mid-sized and small businesses in all sectors, including finance, government, healthcare, higher education, retail, and energy. Transform security with Tenable, the creators of Nessus and leaders in continuous monitoring, by visiting tenable.com.